

Viper®-SP

Solid Dielectric, Single Phase Recloser



Leader in Recloser Technology

As the leading supplier of reclosers in North America, G&W Electric offers the latest technology backed by more than 115 years of experience, training, and support. Our Viper recloser line for the medium voltage market is chosen by utilities all over North America for its superior performance in any environment.

G&W Electric's Viper-SP recloser provides reliable, maintenance-free performance for overcurrent protection with flexibility to isolate single or two faulted phases on three phase circuits, further improving grid reliability.

Viper-SP

Viper-SP solid dielectric, single phase recloser combines the time-proven reliability of electronically controlled, vacuum fault interrupters with the maintenance-free benefits of a solid dielectric insulated device. The Viper-SP is designed for automatic or manual operation providing overcurrent protection for single phase systems through 38kV maximum, 800A continuous current and 12.5kA symmetrical interrupting.



Viper-SP "Z" module, pole mounted

Features

Reliable Performance - The Viper-SP recloser utilizes G&W's time-proven epoxy polymer system to fully encapsulate the vacuum interrupters. This system provides excellent insulation properties while providing fully shielded, void-free construction. All modules are UV protected and 100% factory tested for partial discharge.

The Viper-SP recloser utilizes the latest in magnetic actuator technology. The interrupter and actuator assembly has been tested for over 10,000 mechanical operations to assure along and maintenance-free operating life.

Operator Safety - Vacuum interrupters are sealed within solid dielectric epoxy providing dead tank construction. A hookstick operable, manual trip handle prohibits accidental close operation through the control or remote operation. An integrated mechanical block feature further assures against accidental close while the handle is the down and locked out position. The handle is operable from ground level. An open and close contact indicator verifies contact position. Contact status and lockout condition can also be verified at the control.

Ease of Operation -The Viper-SP is compatible with the Schweitzer SEL-351RS Kestrel control.



Maintenance-free - Encapsulation in solid dielectric epoxy provides a maintenance-free installation. Electronic equipment associated with the operation of the magnetic actuator is located in the control. The Kestrel control is able to monitor the battery status and contact wear to schedule for preventive end of life replacement.

Ease of Installation - The Viper-SP is lightweight and compact. For polemount applications, site-ready designs provide mounting brackets and surge arresters pre-assembled to the recloser, significantly reducing installation time. Voltage transformers and mounting provisions are also provided. One single control cable brings all current, recloser position status and trip/close actuator from the recloser to the control.

Application Flexibility - Units are designed for overhead, substation and padmount applications. Pole mounted units can be equipped with either a horizontal or vertical top insulator. Removable silicone insulators are standard for overhead applications. This feature permits easy field replacement if an insulator is damaged. Higher external BIL rated insulators can also be used in high pollution areas and can be retrofitted if necessary.

Smart Grid / Lazer Automation Solutions - The Viper-SP is automation ready, simplifying conversion for any future automation requirements. A multi-ratio current transformer is encapsulated within the module. A standard 1000/500:1 dual ratio current transformer is provided. A 400/200:1 dual ratio CT option is also available for lower current detection. Inputs to the control are field changeable. CT accuracy is +/-1%. External voltage and current sensors can also be used depending on application requirements.

Complete G&W Electric Lazer® Automation packages are available offering a pre-engineered solution for applications requiring intelligent automatic switching and power restoration. Automated packages feature protective relay equipped with all communication and logic accessories for a plug and play system that can be quickly implemented.

Dead-Line Operation

The unique design of the Viper-SP magnetic actuator system provides for local and remote operation of the recloser in the event that the AC source power is lost or interrupted. Dead-Line operation allows the unit to operate through the batteries located in the control.

Operation Principle

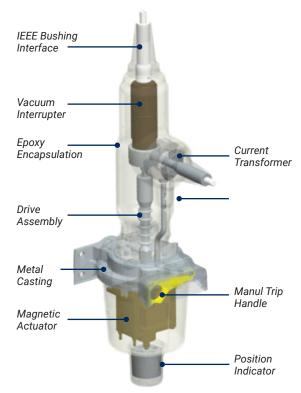
The Viper-SP recloser monitors the circuit using an internal multi-ratio current transformer. The system is powered by an external 120/240 VAC or 125 VDC source. Recloser sequence operations, tripping and overcurrent sensing is an automatic function of the electronic control. The magnetic actuator uses a permanent magnet to hold a solenoid plunger in the closed position while maintaining a charge on the opening spring. Trip/close operation is simply accomplished by energizing the trip coil which generates a magnetic flux in the opposite direction and releases the trip spring. The trip spring guarantees an open gap of the contacts inside the vacuum interrupter resulting in a fail-safe operation.



Viper-SP substation application

Manual Trip Operation

Operation of the hookstick operable manual trip handle trips and locks out the recloser. A contact position indicator is provided indicating open or close status of the contacts. Module contact status is also displayed at the control. Operation of the manual trip handle disables any local or remote closing operation until the handle is reset. A mechanical blocking device further assures against accidental close when the manual trip handle is pulled. The handle is operable from ground level. Once reset, the recloser can be closed using the control.



Isometric view of the Viper-SP without insulators.



Manual trip handle prohibits electronic closing operation through the control.

Silicone insulators are removable permitting easy replacement in the field if damaged or if higher creepage distance instead of external BIL level.

Control Capabilities

The Viper-SP recloser works with Schweitzer's SEL-351RS Kestrel control. Typical features of the Kestrel include:

- Choose from two economical, low maintenance aluminum cabinet options: a swing-up door and a conventional swing
 panel enclosure
- · Improve substation automation and control with the included IEC 61850 communication protocol
- · View basic relay information on a connected Ethernet network with the built-in web server
- Reduce wiring and supply accurate time throughout an Ethernet network with Simple Network Time Protocol (SNTP)
- Transfer such information as IEC 61850 configuration files and settings to and from the relay faster with File Transfer Protocol (FTP)
- · Improve power quality monitoring with root-mean-square (rms) and harmonic metering up to the 16th harmonic
- · Simplify local connection and speed communication with an optional, front-panel USB port
- Integrate with new and existing networks via standard DNP3.0 and Modbus® protocols
- Increase communications reliability with a built-in Ethernet switch and failover mode for dual Ethernet
- · Identify phasing of single phase reclosers with standard IEEE C37.118 synchrophasors

Control Connections

A twist lock style connector makes the cable connection between the control and the recloser. AC power provides the normal power supply to the control.

Catalog Numbers			
Voltage Class	Catalog Number		
15.5kV	VIP178ER-12-SP		
27kV	VIP188ER-12-SP		
38kV	38kV VIP198ER-12-SP		

Approximate weight = 100lbs. (45kg)



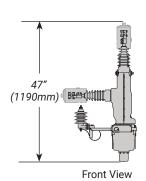
10-pin control cable with twist lock connector permits easy field installation.

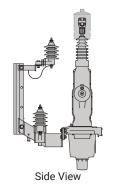


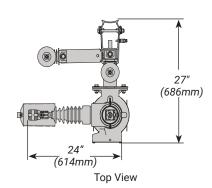
Schweitzer's SEL-351RS Kestrel front access control with swing panel enclosure. Swing-up style door also available.

Viper®-SP Recloser Configurations

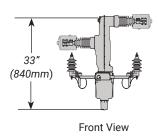
Standard Polemount Bracket for "L" Insulator Configuration (15kV drawing shown)*

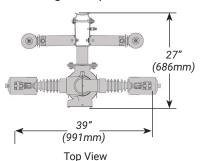






Polemount Bracket for Horizontal Insulator Configuration (15kV drawing shown)*

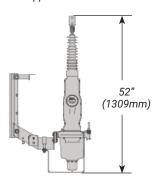


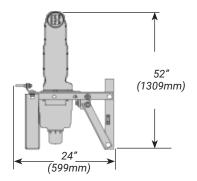


Free-standing Frame (27kV drawing shown)* Provides easier handling during storage and installation.

Optional Substation or polemount frame with "Z" modules (27kV drawing shown)*

* Dimensions are approximate. Do not use for construction. Aluminum bracket is standard.





Orientation Mounting Bracket



Orientation mounting bracket inserted between Viper-SP module and frame for a right bushing orientation



Perpendicular center mount



Orientation mounting bracket is not required for center bushing orientation.



Left mount



Orientation mounting bracket for a left bushing orientation.

Viper®-SP Recloser Configurations

A. General

Right mount

This specification covers the requirements for an electronically controlled, solid dielectric vacuum recloser for use on single phase distribution systems through 38kV. Manufactured by G&W Electric Company, designated as Viper-SP solid dielectric recloser. Configuration options for the recloser shall be:

- Polemount
- Substation, 90°
- Substation, 45°
- · Padmount, dead-front
- The manufacturer shall be ISO 9001:2008 and ISO 14001:2004 certified

B. Design Ratings and Standards

Reclosers shall be designed, tested and built per IEEE C37.60 latest version. Certified test reports shall be provided. The operating temperature range shall be -60°C to +65°C. The recloser shall be rated:

Voltage Class (kV)	15	25	35
Max System Voltage (kV)	15.5	27*	38
BIL (kV)	110	125	150
Continuous Current (A)	800A**	800A**	800
8 Hr. Overload, at 20° C	960	960	960
Interrupting Rating RMS (kA)	12.5	12.5	12.5
Making Current, RMS, asym, kA	20	20	20
Peak, asym (kA)	32	32	32
Short Circuit Current, kA sym	12.5	12.5	12.5
60Hz Withstand, kV rms Dry, 1 min	50	60	70
60Hz Withstand, kV rms Wet, 10 sec	45	50	60
Mechanical Operations	10K	10K	10K

^{*}Can be applied on 29.3kV systems

C. Recloser Construction

C1: Mechanism Enclosure

The magnetic actuator and corresponding linkage assembly shall be housed within a high impact, UV stable, air insulated, polycarbonate enclosure. A contact position indicator, air vent and lifting provisions shall be provided.

C2. Operating Mechanism

The operating mechanism shall utilize a magnetic actuator for opening and closing of the vacuum interrupters. The magnetic actuator must include a fail-safe trip spring to ensure the recloser will fully open 100% of the time. Likewise, the trip spring will maintain the recloser on the open position if it can not perform a full close operation. The magnetic actuator shall be powered by capacitor located in the control enclosure. A mechanical block shall be provided to prevent accidental close signals to operate the recloser when the trip and lock out handle is engaged. Vacuum interrupter contact position indication shall be accomplished using green (open) and red (closed) indicators located on the bottom of each mechanism enclosure and through LEDs inside the control.

Viper®-SP Recloser Configurations

C3. Vacuum Interrupter

Interruption of the fault or load current shall be accomplished through a vacuum interrupter located inside the solid dielectric module.

C4. Solid Dielectric Module

The solid dielectric module shall utilize a time-proven solid dielectric epoxy insulation to fully encapsulate the vacuum interrupter. The module shall be fully shielded and incorporate a high impact polycarbonate, track resistant, UV stable covering providing dead tank construction. Module shall be molded with one (1) source side and one (1) load side, IEEE apparatus bushing interface.

C5. Bushings

Cable bushings shall be:

For Overhead/substation design:

Air insulated, removable silicone insulators over an IEEE apparatus bushing interface

For Padmount design:

- 600A apparatus bushing
- 200A deep well bushing

^{**}Consult factory for higher continuous current up to 1000A.

D. Operation

Monitoring of the circuit shall be accomplished using an internal multi- ratio current transformer. The unit shall be powered by an external 120/240 VAC or 125 VDC source. In the event AC power is lost, the unit shall have trip/close operating capabilities through the batteries located in the control.

Recloser sequencing, tripping and overcurrent sensing, shall be an automatic function of the electronic control. Manual trip and lockout shall be provided by an external, hookstick operable handle. Operation of the manual trip handle shall activate a mechanical block device, disabling any local or remote closing operation until the handle is reset.

E. Smart Grid / LaZer Automation

The recloser shall be automation ready simplifying conversion for any future automation requirements. A multi-ratio current transformer shall be encapsulated within the module. The current transformer shall be provided with 1000/500:1 or 400/200:1 dual ratios. Inputs to the control shall be field changeable. CT accuracy shall be +/-1%.

F. Mounting

Lifting provisions shall be provided. Mounting provision options shall be supplied as follows:

- ___ Aluminum polemount bracket with arrester provisions on the load and source side.
- Galvanized steel substation frame.
- ___ Dead-front padmounted design with galvanized steel enclosure. Stainless steel enclosure optional. (See section G)

G. Padmount Enclousre (if applicable)

Enclosures shall be made of 12 gauge galvanized or stainless steel and manufactured to IEEE C37.72 and C57.12.28 standards. Enclosures shall be tamper-resistant incorporating hinged access door(s) with pentahead locking bolts(s) and provisions for padlocking. The enclosure shall be provided with lifting provisions and painted with a Munsell 7.0GY3.29/1.5 green finish.

H. Electronic Controls

The recloser shall be controlled using the Schweitzer SEL-351RS Kestrel control.

I. Factory Production Tests

Each individual recloser shall undergo a mechanical operation check verifying contact trip/close velocity, travel profile and timing. Mechanical block test shall be performed. The recloser shall be AC hi-pot tested one minute phase-to-ground and across the open contacts. Circuit resistance shall be checked. System testing shall be conducted to verify TCC performance.

J. Standard Components

The following shall be included as standard:

- 1. Lifting provisions
- 2. Grounding provisions
- 3. Manual trip and mechanical lockout handle
- 4. SEL-351RS control and associated control cable
- 5. Corrosion-resistant name plates
- 6. Dead tank solid dielectric module with internal dual ratio CT
- 7. Arrester mounting provisions (overhead applications only)
- 8. Field changeable silicone insulators



A standard hardwired control cable is provided on the Viper-SP module end. As an option, a connectorized module can be provided.

K. Options

The following options shall be supplied per request

- NEMA 2-hole aerial lugs
- NEMA 4-hole aerial lugs
- Clamp style aerial lugs (#2-500 kcmil)
- Clamp style aerial lugs (250-750kcmil)
- 4/0 brass eyebolt style ground lug
- Lightning arresters
- Dead-front padmounted design with stainless steel enclosure
- External 1.0 KVA oil transformer for AC power supply with hardware to mount on standard aluminum frame
- External 0.75 KVA solid dielectric transformer (0.3% accuracy) for AC power supply with hardware to mount on standard aluminum frame
- High impact, UV stable wildlife protectors for source and load insulators
- External CTs for current monitoring
- External voltage sensors
- Connectorized module

Contact us today

+1.708.388.5010 or info@gwelectric.com



Since 1905, G&W Electric has been a leading provider of innovative power grid solutions, including the latest in load and fault interrupting switches, reclosers, system protection equipment, power grid automation and transmission and distribution cable terminations, joints and other cable accessories. G&W Electric is headquartered in Bolingbrook, Illinois, U.S.A., with manufacturing facilities and sales support in more than 100 countries, including Canada, Italy, China, Mexico, Brazil, India, UAE and Singapore. We help our customers meet their challenges and gain a competitive edge through a suite of advanced products and technical services.